Learning Optimal Decision Trees using Constraint Programming

Hélène Verhaeghe · Siegfried Nijssen · Gilles Pesant · Claude-Guy Quimper · Pierre Schaus

the date of receipt and acceptance should be inserted later

Abstract Decision trees are among the most popular classification models in machine learning. Traditionally, they are learned using greedy algorithms. However, such algorithms pose several disadvantages: it is difficult to limit the size of the decision trees while maintaining a good classification accuracy, and it is hard to impose additional constraints on the models that are learned. For these reasons, there has been a recent interest in exact and flexible algorithms for learning decision trees. In this paper, we introduce a new approach to learn decision trees using constraint programming. Compared to earlier approaches, we show that our approach obtains better performance, while still being sufficiently flexible to allow for the inclusion of constraints. Our approach builds on three key building blocks: (1) the use of AND/OR search, (2) the use of caching, (3) the use of the CoverSize global constraint programming approach to deal in a much more efficient way with the decompositions in the learning problem.

Keywords Decision Tree, CoverSize, AND/OR search tree, Caching

1 Introduction

Decision trees are popular classification models in machine learning. Benefits of decision trees include that they are relatively easy to interpret and that they provide good classification performance on many datasets.

Several methods have been proposed in the literature for learning decision trees. The greedy methods are the most popular ones [6, 19, 20]. These methods

H. Verhaeghe, S. Nijssen and P. Schaus

G.Pesant

 $Polytechnique \ Montréal, \ Montréal, \ Canada, \ E-mail: \ gilles.pesant@polymtl.ca$

C.-G. Quimper

UCLouvain, ICTEAM, Place Sainte Barbe 2, 1348 Louvain-la-Neuve, Belgium, E-mail: {firstname.lastname}@uclouvain.be

Université Laval, Québec, Canada, E-mail: claude-guy.quimper@ift.ulaval.ca

recursively partition a dataset into two subsets based on a greedily selected attribute until some stopping criterion is reached (such as a minimum number of examples in the leaf, or a unique class label in these examples). While in practice these methods obtain a good prediction accuracy for many types of data, unfortunately, they provide little guarantees. As a result, the trees learned using these methods may be unnecessarily complex, may be less accurate than possible, and it is hard to impose additional constraints on the trees, such as on the fairness of their predictions.

To address these weaknesses, researchers have studied the inference of *optimal* decision trees under constraints $[1,3,4,15-17,26]^1$. These approaches ensure that under well-defined constraints and optimization criteria, an optimal tree is found. Experiments conducted in earlier work [3,16,17] have shown that optimal decision trees computed with these exact methods can indeed obtain better classification performance while respecting constraints.

A problem that is solved by many of these earlier approaches [3, 16, 17, 26] is the following. Given a dataset in which all examples are binary; the problem is to find the decision tree that optimizes prediction accuracy, while enforcing a constraint on the depth of the decision tree.

The key ideas behind this constraint are that it limits the complexity of the decision tree, hence making the predictions of the tree easier to interpret while preventing over-fitting.

Several papers have studied the addition of other constraints to these approaches, including support constraints on the leaves of the tree [3,17], on fairness [1], or on the preservation of privacy by these trees [17].

We suspect, as papers [3,17,26], that the problem of finding an optimal decision tree given a maximum depth is NP-complete even if no formal proof is available yet. Clearly the problem is in NP. As the depth is bounded, at most d tests are required to classify one of the transactions from the database. Therefore, the error can be computed in $\mathcal{O}(nd)$ (with n the total number of transactions and d the maximum depth), which is polynomial. Similar problems have been proven NP-Complete. Hyafil and Rivest [12] found that the problem of finding a decision tree which minimizes the expected number of tests to classify a new transaction is NPcomplete. The problem of finding a decision tree minimizing the number of leaves is also proven NP-complete in [11].

Hence, approaches for this problem need to perform some form of exhaustive search through the space of possible trees. To explore this search space, earlier approaches have been built on existing technologies: Mixed Integer Programming (MIP) solvers, satisfiability (SAT) solvers, or itemset mining algorithms developed in the data mining literature.

This paper proposes a new, more scalable approach based on Constraint Programming (CP) for learning decision trees. Our approach combines these key ideas:

- the use of branch-and-bound in a CP solver to eliminate parts of the search space in which no solutions can be found;
- the use of the COVERSIZE global constraint, originally developed for itemset mining in CP, to calculate efficiently in which leaf examples end up [23];

 $^{^1~}$ The problem of embedding a decision tree as a constraint into a CP model has been studied in [5].

- the use of an AND/OR search tree to exploit the fact that the optimal left-hand and right-hand subtrees of a node in a decision tree can be found independently from each other [8];
- the use of caching to store optimal decision trees for itemsets that have been considered in the past [16].

We will show that the combination of these different ideas leads to a model that is more efficient than other approaches proposed in the literature.

The paper is organized as follows. Section 2 presents the state of the art, followed by a formal definition of the problem in Section 3. Our CP model and CP search are detailed in Section 5. Finally, Section 6 presents empirical results about our algorithm.

2 Related Work

Most related to this work are the alternative approaches for finding optimal decision trees. There is a number of alternative definitions for the problem of finding optimal decision trees, each using different constraints and optimization criteria.

The most popular setting studied in recent papers [1,3,26] is the one in which a decision tree of bounded depth is learned by maximizing the accuracy on a given training dataset. The limit on depth allows to model the problem as a MIP problem with a fixed number of variables. Constraints can be added, as long as they are linear; this includes constraints on fairness [1] or on the number of examples in the leafs [3]. We will use this problem setting in this work.

A slightly different setting was studied in the DL8 algorithm [17]. DL8 builds on top of itemset mining algorithms to find decision tree paths, and uses dynamic programming to build a decision tree from these paths. Effectively, it uses itemsets as the key of a caching data structure. As a consequence of the use of itemset mining, DL8 does not require a specific constraint on the depth of the decision tree; it uses a minimum support constraint to limit the size of the search space. This approach can be used on constraints that are not linear in nature. From this approach, we will adapt its link to itemset mining, and its use of caching.

To the best of our knowledge, CP has not yet been used in the setting where accuracy is optimized. Two earlier studies [4,15] did, however, study the setting in which one finds the smallest decision tree consistent with a training dataset (i.e. the error of the decision tree has to be zero). As training data can be noisy and inconsistent, and hence finding a tree of zero error can be either impossible or undesirable, this setting is less common in the machine learning literature.

Similar to DL8, we will rely in this work on the fact that decision tree learning problems have many decompositions. We will exploit these using AND/OR search, which was studied extensively by Dechter et al. [8]. AND/OR search is not common in CP systems yet, and has not been used in decision tree learning yet; it has recently been exploited in the context of stochastic CP however [2].

3 Technical Background

3.1 Definition of the Problem

We restrict our attention to binary data. Continuous data can be discretized and binarized as proposed by Breiman et al. [6]; this observation was also exploited in earlier studies [16,26].

We represent our data using an $n \times m$ binary matrix D. D_i represents the *i*th row of the data, or, following itemset mining terminology, the *i*th transaction of D. The number of transactions is thus n. The columns of the matrix represent the m features or items of the transactions. $D_{i,j}$ represents the value of the *j*th feature of D_i , i.e., 0 or 1 as we work with binary features. We assume in this work that each transaction belongs to one of two classes, represented by 0 and 1. The classes are stored in a vector v of size n. Hence, the database can be split into D^+ , a matrix of size $n^+ \times m$, containing all the transactions from D associated to class 1, and D^- , a matrix of size $n^- \times m$, containing the ones associated to class 0.

In this work we are interested in finding decision trees. Each internal node w of a decision tree is associated to a feature (called the decision of the node) $d[w] \in \{1, \ldots, m\}$; each leaf is associated to a Boolean b[w], representing the prediction for that leaf. We will use the function F(r, t) to represent the predicted value for transaction t on a tree with root r, defined recursively as

$$F(w,t) = \begin{cases} b[w] & \text{if } w \text{ is a leaf;} \\ F(\text{left}(w),t) & \text{if } D_{t,d[w]} = 1; \\ F(\text{right}(w),t) & \text{if } D_{t,d[w]} = 0. \end{cases}$$
(1)

Here left(w) (resp. right(w)) returns the left-hand (resp. right-hand) subtree of node w.

We focus on creating well-formed decision trees. This means that a given feature can be used at most once on each path from the root to a leaf. Also, each subtree rooted in one of the inner nodes should not have all its leaves assigned to the same class.

We define the *depth* d of a decision tree to be the maximum number of features on any path from the root of the tree towards a leaf. Given a maximum depth, our goal is to find a decision tree that minimizes the number of misclassified transactions (i.e. transactions where the class of the transaction, v[t], is different from the classification by the tree, F(r, t)):

$$\min \sum_{t=1}^{n} [F(r,t) \neq v[t]].$$
(2)

We allow for the additional specification of a constraint on the minimum number of examples N_{\min} in each leaf of the tree [3,17],

An extension of the problem is to consider more than two classes (multi-class decision trees). We will limit our discussion to binary classes, but the extension towards data with more than two classes is relatively straightforward.

Let us give a simple example. Given the dataset in Fig. 1a, a possible decision tree of depth 2 is provided in Fig. 1b. For patient 1, the tree predicts the correct class (she does not have a cough and does not smoke, which leads to the fourth leaf, which categorizes the patient as sick). For patient 4, the tree produces a

	Fever?	Cough?	Age $> 60?$	Smoke?		Sick from A?
Patient 1	1	×	1	×		1
Patient 2	1	1	×	×		1
Patient 3	×	×	1	1		×
Patient 4	×	1	1	1		1
÷	:	÷	÷	÷	÷	:
			Fever? Cough Fever? Ck Sick (b) Decision tr	Sick	k)	

Fig. 1: Example

faulty classification (she has a cough and does not have a fever, which leads to the second leaf and categorizes the patient as not sick). The tree is the optimal decision tree of maximum depth 2 with respect to the classification error if the number of misclassified patients is the smallest among all the possible trees of maximum depth 2.

3.2 Constraint Programming

Constraint programming (CP) [21] is a computational paradigm aiming at solving combinatorial problems (satisfaction and optimization ones). The problem is stated as a set of variables and a set of constraints acting on the variables. The constraints represent the properties that should be respected in a solution (i.e. an assignment of a value to each variable). An example of a constraint is the AllDifferent constraint. It specifies that each variable involved should take a different value in a valid assignment. The variables and constraints form the *model* of the problem. A search tree is then explored (usually using backtracking depth first search) to discover an assignment of all the variables that satisfies all the constraints. A heuristic decides at each node of the search tree which variable and value should be assigned/removed in the next two alternative branches. For example, a first fail heuristic selects, at each node of the search tree, the unbound variable with the smallest remaining domain. The search tree is pruned by the constraints in charge of removing infeasible values from the domain of the variables during the fix-point computation triggered at each node of the search tree. A backtrack occurs when one domain becomes empty. We refer to [13] for more information about Constraint Programming technology.

3.3 AND/OR Search Trees

In a classical CP framework, the search tree is only composed of OR nodes. Each branch starting at an OR node adds a simple constraint in order to cut the search space. To keep the search complete, the branches should be complementary and together still represent the full search space. The optimal solution lies in one of the branches. An example could be to branch using x = v and $x \neq v$. The first branch restricts the domain of x to the singleton $\{v\}$, while the other branch restricts it to $dom(x) \setminus \{v\}$. The union of the two branches covers all the possible values of x. Another example could be to create a branch for each of the values of the domain of a given variable, each assigning this value to the variable.

In AND/OR search trees [9,14], a second type of node is introduced: the AND nodes. Each branch starting at an AND node represents a distinct, independent subproblem. The set of unbound variables and the set of remaining constraints are partitioned into disjoint sets. The solution, if it exists, is therefore the conjunction of the partial solutions of all the branches. If one branch does not have a solution, then no solution exists for the node. An example: given a problem of 5 variables $(dom(A) = \{5\}, dom(B_1) = dom(B_2) = dom(C_1) = dom(C_2) = \{0, 1, 2, 3, 4, 5\})$ and two constraints $(A = B_1 + C_1 \text{ and } A = B_2 + C_2)$, since A is bound, the problem can be partitioned into two independent subproblems. On the first branch, B_1, C_1 and $A = B_1 + C_1$ form the first sub-problem, while B_2, C_2 and $A = B_2 + C_2$ forms the second, on the second branch.

An AND/OR search tree combines both OR and AND nodes in order to find solutions to the problem.

3.4 The COVERSIZE Constraint

To determine the accuracy of a decision tree, we need to decide in which nodes of the decision tree a transaction ends up. A correspondence can be drawn here with the *cover* of itemsets in itemset mining [16,17]. We exploit this correspondence by adapting the COVERSIZE global constraint [23] to the context of learning decision trees. The original COVERSIZE has the following parameters: an array of Boolean variables (one variable for each feature), the database, and a counter variable, and is defined as follows:

$$\operatorname{CoverSize}([I_1, \dots, I_m], D, c) \Longleftrightarrow c = \left| \bigcap_{I_i=1} \{t \in \{1, \dots, n\} \mid D_{t,i} = 1\} \right|.$$
(3)

The goal of the constraint is to link an *itemset* to the number of transactions containing the itemset. The itemset is represented by the Boolean array $[I_1, \ldots, I_m]$: Boolean I_i is true if and only if feature *i* is included in the itemset. A transaction contains an itemset if and only if every feature in the itemset has value 1 in the transaction. The algorithm described in [23] is bound consistent.

For example, reusing the dataset in Fig. 1a, each Boolean is linked to one of the features (*Fever?*, *Cough?*,...). Given the selected features (i.e. corresponding Boolean set to true) forming the pattern, the constraint ensures that the counter corresponds to how many transactions matches this pattern. If the only true Boolean are $I_{Fever?}$ and $I_{Age>60?}$, then on the displayed patients, only the first should be counted, since she is the only one to have both features.

4 Preliminaries: Adaptation of COVERSIZE

The COVERSIZE constraint, in its original form, does not suit our application right away. Our aim is to use it to link the number of transactions matching a given series of decisions (i.e. the path to the corresponding leaf). Given a tree, we know two things about each series of decisions leading to a leaf. One, there is a fixed number of decisions along the path and second, some are also rejecting decisions. This led to the modifications made to the COVERSIZE propagation algorithm.

The dense representation of an itemset using a bit vector is unnecessary and impractical in our application. Instead, we will use a sparse representation:

COVERSIZES({
$$K_1, ..., K_a$$
}, D, c) $\iff c = \left| \bigcap_{i=1}^a \{t \in \{1, ..., n\} \mid D_{t, K_i} = 1\} \right|$ (4)

This constraint has the following parameters: a set of integer variables $\{K_1, ..., K_a\}$ (each representing the identifier of a selected feature), the database and the cover counter. Similar propagation is possible for this constraint as for COVERSIZE.

Reusing the example in Fig. 1a and a pattern of size 2, if the two values assigned to the variables are *Fever*? and Age > 60?, then the constraint should ensure that only patient 1 is counted (from the four displayed).

Note that in the standard COVERSIZE constraint, we only test whether an item is included in a transaction $(D_{t,K_i} = 1)$. In decision trees, we will also need to be able to test that an item is absent in a transaction. Neither with the initial COVERSIZE constraint nor its sparse version, is it possible to test for the absence of an item. To address this weakness, we propose the COVERSIZESR constraint, defined as follows:

$$COVERSIZESR(\underbrace{\{K_1, ..., K_a\}}_{\text{take set}}, \underbrace{\{L_1, ..., L_b\}}_{\text{drop set}}, D, c) \iff c = \left| \left(\bigcap_{i=1}^{a} \{t \in \{1, ..., n\} \mid D_{t, K_i} = 1\} \right) \bigcap \left(\bigcap_{i=1}^{b} \{t \in \{1, ..., n\} \mid D_{t, L_i} = 0\} \right) \right|$$
(5)

The *take* (resp. drop) set defines the features that should (resp. should not) appear in the counted transactions.

Reusing the dataset in Fig. 1a, with a pattern consisting of two features, one in the take set and one in the drop set, if their values are respectively *Cough?* and *Fever?*, then only patient 4 (over the one displayed) matches the pattern and is therefore counted. In the decision tree of Fig. 1b, this pattern corresponds to the second leaf.

The pseudo-code of the COVERSIZESR propagator is given as Algorithm 1. Algorithm 2 details two methods used by the propagator. The key element of the algorithm is the cover. It represents the set of transactions corresponding to the features already selected in the take and drop sets. As in the original implementation of COVERSIZE, the cover is implemented using a reversible sparse bitset [10]. In this auto-backtracking structure, each bit is associated with one of the transactions of the database. If the transaction is still valid concerning the already selected features, then its associated bit is set to 1. It is set to 0 otherwise. To help the computations, immutable bitsets are precomputed for each of the possible features. Each of these bitsets maintains the set of transactions containing the given feature.

Algorithm 1: PropagateCoverSizeSR

	6 1 0								
1	take: Set of variables // set of take variable								
2	drop: Set of variables // set of drop variable								
3	c: Variable // counter variable								
4	4 cover: Reversible Sparse Bitset // current cover								
	5 sizeCover: Integer // size of current cove								
	support: Array of Bitset // precomputed bitsets								
7	Function propagate(take, drop, c, cover, sizeCover, support)								
	$ $ vars = take \cup drop								
8									
9	$takeUnbound \leftarrow \{ x \mid x \in \texttt{take} \land dom(x) > 1 \}$								
10	$remainingTakeVals \leftarrow \bigcup_{x \in takeUnbound} dom(x)$								
11	$dropUnbound \leftarrow \{ x \mid x \in \texttt{drop} \land dom(x) > 1 \}$								
12	$remainingDropVals \leftarrow \bigcup_{x \in dropUnbound} dom(x)$								
13	$isCoverChanged \leftarrow updateCover(take, drop, cover, sizeCover, support)$								
	// method defined at Algo.2								
14	$\texttt{c.max} \leftarrow \min(\texttt{sizeCover}, \texttt{c.max})$								
15	if { $x \mid x \in vars \land dom(x) > 1$ } = \emptyset then								
16	$c.min \leftarrow sizeCover$								
17	else								
18	filterValues(remainingTakeVals, takeUnbound, remainingDropVals,								
	dropUnbound, c, cover, support) // method defined at Algo.2								
	/* compute cover as if every decision available for the take set were								
	selected in the cover and every decision available for the drop								
	set were rejected from the cover */								
19	if $isCoverChanged \land (remainingTakeVals \cap remainingDropVals = \emptyset)$								
	then								
20	$virtualCover \leftarrow cover$								
21	foreach $i \in remainingTakeVals$ do								
22	$ virtualCover \leftarrow virtualCover \cap support[i]$								
23	foreach $i \in remainingDropVals$ do								
23 24	$ virtualCover \leftarrow virtualCover \cap support[i]^C$								
25	$lb \leftarrow virtualCover $								
26	$c.min \leftarrow max(lb, c.min)$								
	/* if the counter variable is bounded to the current size of the								
	cover, remove all values that would reduce the size of the cover								
	*/								
27	if $ dom(c) = 1 \wedge c.min = sizeCover then$								
28	for each $i \in remainingTakeVals$ do								
29	if cover \cap support[i] \neq cover then								
30	foreach $x \in takeUnbound$ do								
31	$ dom(x) \leftarrow dom(x) \setminus \{i\}$								
01									
32	foreach $i \in remainingDropVals$ do								
33	$ if cover \cap support[i]^C \neq cover then$								
33 34	foreach $x \in dropUnbound$ do								
	$ dom(x) \leftarrow dom(x) \setminus \{i\}$								
35	$ uom(x) \leftarrow uom(x) \setminus \{i\} $								

8

Al	gorithm 2: PropagateCoverSIZESR: functions updateCover and
filt	erValues
1 F	unction updateCover(take, drop, cover, sizeCover, support)
2	$mask \leftarrow \texttt{cover}$
	/* Update cover with the new values chosen in the take set $*/$
3	$\mathbf{foreach} \ x \in \mathtt{take} \ \mathbf{do}$
4	if x newly bound then // bound since last propagation
5	$ \ \ \ \ \ \ \ \ \ \ \ \ \ $
	<pre>/* Update cover with the new values rejected in the drop set */</pre>
6	for each $x \in drop do$
7	if x newly bound then // bound since last propagation
8	$ \ \ \ \ \ \ \ \ \ \ \ \ \ $
9	if cover $\neq mask$ then
10	$\texttt{cover} \leftarrow mask$
11	sizeCover \leftarrow cover // cover upper bound
12	return true
13	else
14	return false
	- unction filterValues(remainingTakeVals, takeUnbound, remainingDropVals, dropUnbound, c, cover, support)
	/* Test remaining values available for the take set */
16	foreach $i \in remainingTakeVals$ do
17	$count \leftarrow cover \cap support[i] $
18	if $count < c.min$ then // too few left to select
19	for each $x \in takeUnbound$ do
20	$\ \ \ \ \ \ \ \ \ \ \ \ \ \ \ \ \ \ \ $
21	$\label{eq:remainingTakeVals} \left[remainingTakeVals \leftarrow remainingTakeVals \backslash \{i\} \right]$
	<pre>/* Test remaining values available for the drop set</pre>
22	$\mathbf{foreach}\ i \in remainingDropVals}\ \mathbf{do}$ // Remove impossible values
23	$count \leftarrow \operatorname{cover} \cap support[i]^C $
24	if count < c.min then // too few left to reject
25	for each $x \in dropUnbound \ \mathbf{do}$
26	$ \ \ \ \ \ \ \ \ \ \ \ \ \ $
27	$remainingDropVals \leftarrow remainingDropVals \backslash \{i\}$

Algorithm 2. Dropogate COVED SIGD SD. functions undete Cover and

The algorithm first updates the cover (Algo.2 line 1) for each of the variables newly bound. For each variable from the take set (Algo.2 line 3), the current cover is intersected with the support of the feature. For each variable from the drop set (Algo.2 line 6), the current cover is intersected with the complement of the support of the feature. An updated cover allows to compute the new value of the upper bound of the counter.

If all the variables from both take and drop sets have been assigned, then the cover cannot evolve (Algo.1 line 15). The previously computed upper bound is also the lower bound. Otherwise, the computation continues.

Then, some features may be now impossible to select or reject and should be filtered out of the domains (Algo. 2 line 15). This is triggered by a change in the cover or a change in the domain of the counter. To test this, a virtual inclusion (resp. rejection) of the feature is done (Algo. 2 line 17 (resp. line 23)) by doing the intersection between the cover and the concerned support (resp. the complement of the concerned support). This intersection corresponds to the number of remaining transactions with (resp. without) the feature. Using the size of this intersection, we can easily prevent the feature from being used in the take (resp. drop) set. If the size is smaller than the current minimum, then the feature cannot be assigned to a take (resp. drop) set variable, i.e. not enough transactions with (resp. without) the feature to meet the current lower bound of the counter.

The next step is to compute a new lower bound (Algo. 1 line 19). This is done by virtually selecting all the remaining values from both take and drop set into the cover. All the supports of the available values for the take set are intersected with the cover and the complement of the supports of the available values for the drop set are intersected. The size of this virtual cover is the smallest cover possible. However, if a given value is still allowed in both the take and drop set, by the property stating that the intersection of a set and its complement is always empty, the virtual cover is empty and the lower bound is equal to 0. The computation of the lower bound can thus be avoided in such cases.

Finally, if the counter ends up taking the value of the size of the cover, the features which modify the cover, and thus its size, should be removed from the domains (Algo. 1 line 27).

The time complexity of COVERSIZESR is $\mathcal{O}(m\frac{n}{w})$ with w the size of the computer words (e.g., w = 64). This is the same complexity as the COVERSIZE propagator. The space complexity is $\mathcal{O}(m\frac{n}{w})$. The consistancy remains the same: bound consistent.

5 CP Modeling of the Problem

5.1 Model of the Problem

In this section, we will introduce the variables and constraints used in our model. Fig. 2 shows a visualization of our model for trees of a maximum depth of 3.

Note that in our model, we assume that a decision tree is a perfect tree. This assumption is motivated by the existence of a mapping of any proper binary tree (i.e. a tree where each node has exactly 0 or 2 children) into a perfect one (i.e. proper binary tree with all the leaves at the same level). We add a dummy feature f_0 , not belonging to any of the transactions, to the model for unused decision nodes. Unlike other features used at most once per path, this feature is allowed multiple times to allow any tree shape. A node with this value therefore has no transactions from the database on its left branch. This assumption is also motivated by the CP framework. Each potentially used variable should be defined before the start of the search. Figure 3 shows how a proper tree can be made perfect by the use of the dummy feature.

The nodes (\mathcal{N}) of a perfect decision tree can be partitioned into two groups: the decision nodes $(\mathcal{N}^{\mathcal{D}})$, which are associated to a decision and which have children, and the leaves $(\mathcal{N}^{\mathcal{L}})$, which do not have children. The decision nodes $(\mathcal{N}^{\mathcal{D}})$ can be further partitioned into the end-nodes $\mathcal{N}^{\mathcal{E}}$, which do not have decision nodes as children, and the nodes $\mathcal{N}^{\mathcal{N}}$, which do. Variables and constraints are defined by the type of the node.

In our model, the number of variables and constraints are independent from the number of transactions in the database and the number of features. In fact,

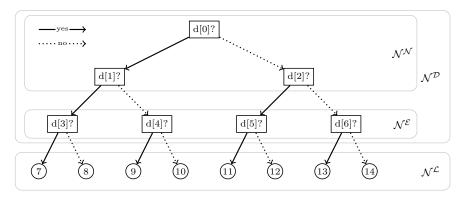


Fig. 2: Representation of a perfect decision tree of depth 3

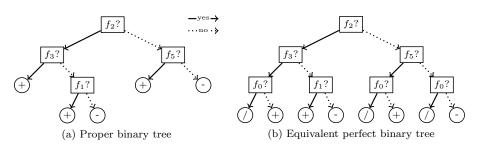


Fig. 3: Example of the use of the dummy feature f_0 to transform the proper binary tree into a perfect binary tree

the number of variables and constraints only depends on the number of nodes in the tree.

5.1.1 Variables

In our model we have variables with the following domains:

$\operatorname{dom}(d[i]) = \{0, 1, \dots, m\}$	$\forall i \in \mathcal{N}^{\mathcal{D}}$	(6)
dom $(c^+[i]) = \{0, 1, \dots, D^+ \}$	$orall i \in \mathcal{N}$	(7)
dom $(c^{-}[i]) = \{0, 1, \dots, D^{-} \}$	$orall i \in \mathcal{N}$	(8)
$dom(c[i]) = \{0\} \cup \{N_{\min}, N_{\min} + 1, \dots, D \}$	$\forall i \in \mathcal{N}^{\mathcal{L}}$	(9)
dom $(e[i]) = \{0, 1, \dots, \min\{ D^+ , D^- \}\}$	$orall i \in \mathcal{N}$	(10)

Each decision node has a decision variable d (6) to model the decision feature. Its value can be 0 (representing the dummy feature f_0) or between 1 and m (representing one of the actual features f_1 to f_m). Two counters, c^+ (7) and c^- (8), are defined for each node of the tree. They are used to keep track of how many transactions respectively from D^+ and D^- match the decisions of the ancestors of the node. A third counter c (9), defined at the leaves, tracks the total number of transactions. The minimum number of transactions in each leaf is enforced by constraining the domain of c from N_{\min} to |D|. Value 0 also belongs to the domain and is meant to be used only when the parent of the node is inactive (i.e. when its decision is f_0). An additional variable e (10), defined for each node, keeps track of the error of the sub-tree rooted at that node. Our model does not have an explicit variable for the class of the leaves. However, this can be easily deduced from the solution by taking the class associated with the highest counter.

5.1.2 Constraints

On these variables, we define the following constraints:

$c^+[i] + c^-[i] = c[i]$	$\forall i \in \mathcal{N}^{\mathcal{L}}$	(11)
$c^+[i] = c^+[\operatorname{left}(i)] + c^+[\operatorname{right}(i)]$	$\forall i \in \mathcal{N}^{\mathcal{D}}$	(12)
$c^{-}[i] = c^{-}[\operatorname{left}(i)] + c^{-}[\operatorname{right}(i)]$	$\forall i \in \mathcal{N}^{\mathcal{D}}$	(13)
$e[i] = \min\{c^+[i], c^-[i]\}$	$\forall i \in \mathcal{N}^{\mathcal{L}}$	(14)
$e[i] = e[\operatorname{left}(i)] + e[\operatorname{right}(i)]$	$\forall i \in \mathcal{N}^{\mathcal{D}}$	(15)
$COVERSIZESR(take(i), drop(i), c^+[i], D^+)$	$\forall i \in \mathcal{N}^{\mathcal{L}}$	(16)
$COVERSIZESR(take(i), drop(i), c^{-}[i], D^{-})$	$\forall i \in \mathcal{N}^{\mathcal{L}}$	(17)
$AllDifferentExcept0(\{d[j] \mid j \in ancestors(i)\} \cup \{d[i]\})$	$\forall i \in \mathcal{N}^{\mathcal{E}}$	(18)
$d[i] \neq 0 \Rightarrow \min\{c^+[i], c^-[i]\} > e[i]$	$\forall i \in \mathcal{N}^{\mathcal{D}}$	(19)
$d[i] = 0 \Rightarrow (d[\operatorname{left}(i)] = 0 \land d[\operatorname{right}(i)] = 0)$	$\forall i \in \mathcal{N}^{\mathcal{N}}$	(20)

First, constraint (11) links the counters at the leaves. Second, the counters at the decision nodes are linked to the counters of their children (12, 13). Third, the value of e[i] is assigned to be the minimum between the class counters (14) at the leaves or to the sum of the errors from the children of i (15) for each of the decision nodes. To compute the values of the counters $c^+[i]$ and $c^-[i]$, we need to know which transactions match the decisions of the ancestors of the leaf. To this end, two COVERSIZESR global constraints (16, 17) are added at each leaf, one for each class. The decision variables of the ancestors (an ancestor is either the parent of a node, either the parent of an ancestor) are divided into two distinct sets: The take set $take(i) = \{d[j] \mid j \in ancestors(i) \land left(j) \in ancestors(i) \land left(j) \in ancestors(i) \land right(j) \in ancestors(i) \cup \{i\}\}$, containing the rejected features.

The next two constraints ensure the decision tree has no useless nodes. A node is useless if the decision taken in it was already taken in one of the ancestor nodes. An ALLDIFFERENTEXCEPTO (18) is used on the ancestors at each end-node to avoid this. A node is also useless if all the leaves below have the same class. This is avoidable if we constrain the error at the node to be strictly higher than the error of the subtree (19). Finally, when a decision node is inactive, all the decision nodes below should be inactive as well (20).

These constraints are enough to guarantee an optimal, well-formed tree (with no dummy decision feature being a parent from a non-dummy decision and with no decision leading to only one classification).

5.1.3 Objective

The objective is to minimize the sum of the errors at the leaves, which is stored in e[root].

5.1.4 Redundant constraints

We add a number of redundant constraints to make the search more efficient:

$dom(c[i]) = \{0\} \cup \{N_{\min}, N_{\min} + 1, \dots, D \}$	$\forall i \in \mathcal{N}$	(21)
$c^+[i] + c^-[i] = c[i]$	$\forall i \in \mathcal{N}$	(22)
$COVERSIZESR(take(i), drop(i), c^+[i], D^+)$	$\forall i \in \mathcal{N} \backslash areRight(\mathcal{N})$	(23)
$COVERSIZESR(take(i), drop(i), c^{-}[i], D^{-})$	$\forall i \in \mathcal{N} \backslash areRight(\mathcal{N})$	(24)
$c^+[i] < N_{\min} \Rightarrow d[i] = 0$	$\forall i \in \mathcal{N}^{\mathcal{D}}$	(25)
$c^{-}[i] < N_{\min} \Rightarrow d[i] = 0$	$\forall i \in \mathcal{N}^{\mathcal{D}}$	(26)
$c[i] < 2N_{\min} \Rightarrow d[i] = 0$	$\forall i \in \mathcal{N}^{\mathcal{D}}$	(27)
$d[i] \neq 0 \Rightarrow (c[\operatorname{left}(i)] \ge N_{\min} \land c[\operatorname{right}(i)] \ge N_{\min})$	$\forall i \in \mathcal{N}^{\mathcal{D}}$	(28)

Here, $areRight(\mathcal{N}) = \{i \mid i \in \mathcal{N} \land i = right(parent(i))\}$; it represents the set of nodes being the right child of another node.

Adding a constraint COVERSIZESR for all of the nodes in the tree allows the computation of the exact values of the counters earlier in the tree and therefore helps prune earlier some candidate solutions. However adding them to all the decision nodes is not necessary. Constraints (12) and (13) can be relied on to compute the counters of one child based on the counters of the parent and the sibling. Constraints (23) and (24) are therefore used instead of (16) and (17). This allows a better propagation while using the same number of COVERSIZESR constraints. Constraints (25, 26) concern nodes with only transactions from one class left. When this arises, no decision should be taken in the node. As a minimum number of transactions should be in each activated node, if a given decision node does not have more than twice the threshold, no solution accepts a decision in the node (27). The contrapositives of (25), (26), (27) are also logically true. Combined together, they correspond to (28) which states that if the dummy decision is no longer in the domain, there should be enough transactions in each of the children. This constraint formulation requires to have the counter c (21) and the constraint linking the counters at each node (22).

5.2 Search

The motivation behind the use of a specific search strategy is to exploit the treedecomposition into subproblems. During search each node of the search tree is associated to a subtree of the decision tree being built. This subtree, identified by the node id currProblem, is always rooted on a decision node. The assignment of the decision variables occurs in top-down fashion. Therefore in a given node of the search tree, we can always assume every node in *ancestors*(currProblem) has been assigned. Algorithm 3 details the pseudo-code of our algorithm.

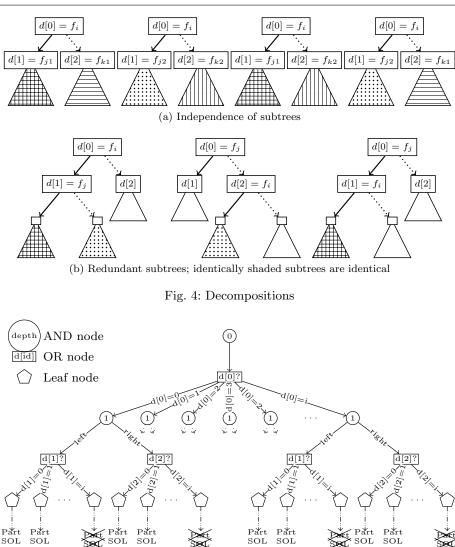


Fig. 5: AND/OR formulation of the search tree

SOL

SOL

SOL

Š

SOL

SOL

5.2.1 Big picture.

SOL

SOL

Our search is the composition of three techniques: AND/OR search trees, branchand-bound optimization, and memorization. Each of them aims to answer one of the specificities of the problem.

5.2.2 Subtree independence.

Given a subtree with its root decision and ancestors' decisions assigned, its two children are totally independent from one another. Any solution from the left child combined with any solution from the right child leads to a solution of the initial

```
pruning
 <sup>1</sup> Function search(currProblem: \in \mathcal{N}^{\mathcal{D}}):(Tree,Cost)
     return ORnode(currProblem, \infty)
 \mathbf{2}
 3 Function ORnode(currProblem: \in \mathcal{N}^{\mathcal{D}}, cost<sub>ub</sub>):(Tree, Cost)
          \texttt{prefix\_hash} \gets \text{getPrefixHash}(\texttt{currProblem})
 4
 5
          if \ {\tt storage.contains} ({\tt prefix\_hash}) \ {\tt then}
                                                                                   // optimal already computed
                (sol_{best}, cost_{best}) \leftarrow \texttt{storage.get}(\texttt{prefix_hash})
 6
                return (sol_{best}, cost_{best})
 7
 8
          else
                cost_{best} \leftarrow cost_{ub}
 9
10
                sol_{best} \leftarrow null
11
                forall f \in dom(d[currProblem]) do
                                                                                  // following value ordering
                     trail.pushState()
12
13
                     try
                          dom(d[\texttt{currProblem}]) \leftarrow \{f\} \\ dom(e[\texttt{currProblem}]) \leftarrow \{v|v < cost_{best} \land v \in dom(e[\texttt{currProblem}])\}
14
15
                            // pruning by minimisation
                           if currProblem \in \mathcal{N}^{\mathcal{N}} then
16
                                (sol_{tree}, cost_{tree}) \leftarrow ANDnode(currProblem, cost_{best}, f)
17
                           else
18
                                sol_{tree} \leftarrow \texttt{Tree}(\texttt{featureID}: f \texttt{left}: null \texttt{right}: null)
19
20
                                cost_{tree} \leftarrow e[currProblem].value
                           if cost_{best} > cost_{tree} then
21
22
                                cost_{best} \leftarrow cost_{tree}
                                sol_{best} \leftarrow sol_{tree}
23
                     catch Inconsistency
\mathbf{24}
                                                                                               // node have failed
                       L
\mathbf{25}
                     trail.restoreState()
                storage.add(prefix_hash, (sol_{best}, cost_{best}))
                                                                                       // new sol cached
26
                \mathbf{return}~(sol_{best}, cost_{best})
27
    Function ANDnode(currProblem: \in \mathcal{N}^{\mathcal{D}}, cost_{ub}, f_{root}):(Tree,Cost)
28
29
          (sol_{left}, cost_{left}) \leftarrow ORnode(left(currProblem), cost_{ub})
                                                                                                     // 1st
          if cost_{left} > cost_{ub} then
30
            return (null, \infty)
                                                                // pruning based on cost
31
          (sol_{right}, cost_{right}) \leftarrow ORnode(right(currProblem), cost_{ub} - cost_{left})
                                                                                                               // 2nd
32
          sol_{tree} \leftarrow \texttt{Tree}(\texttt{featureID}: f_{root} \texttt{left}: sol_{left} \texttt{right}: sol_{right})
33
          return (sol_{tree}, cost_{left} + cost_{right})
34
```

Algorithm 3: AND/OR formulation with cache and minimum

subtree. This is illustrated at Fig. 4a. However our goal is to find the best solution and not one solution. Moreover our objective function is the sum of a cost computed in each of the leaves, independently. Therefore, the optimal solution, given a root and ancestors' decisions already assigned, can be computed independently by computing the optimal left child, then the optimal right child and finally combine them. The AND/OR search tree [9,14] framework is well suited for this kind of decomposable problem. The search is composed of two types of search nodes: the OR nodes (line 3) and the AND nodes (line 28). An example of the search tree for a decision tree of depth 2 is shown at Fig. 5.

The AND node is responsible for computing the optimal value of the left child (line 29), then the right child (line 32), and finally returns the composed solution

(line 33). The OR node tests all the possible values for the root decision variable of currProblem (line 11). The static ordering used to select the next value to test follows the principle of entropy [7]. The entropy of a set of transaction S is computed using the number of transactions from each class, and is a well-known heuristic in standard algorithms for learning decision trees:

$$Entropy(S) = -\frac{|\{t \in S : v[t] = 1\}|}{|S|} \log_2 \left(\frac{|\{t \in S : v[t] = 1\}|}{|S|}\right) - \frac{|\{t \in S : v[t] = 0\}|}{|S|} \log_2 \left(\frac{|\{t \in S : v[t] = 0\}|}{|S|}\right)$$
(29)

The information gain of a feature f is the difference between the initial entropy and the weighted entropy of a partition of the database into transactions with and without the feature:

$$Gain(f) = Entropy(D) - \frac{|\{t \in D : D_{t,f} = 1\}|}{|D|} Entropy(\{t \in D : D_{t,f} = 1\}) - \frac{|\{t \in D : D_{t,f} = 0\}|}{|D|} Entropy(\{t \in D : D_{t,f} = 0\}).$$
(30)

The classification is expected to be better when the gain is higher. We sort the values by decreasing gain. This ordering is computed once at the beginning of the search and is reused at every search node. After assigning the selected value, if the subtree still contains decision variables (i.e. if currProblem belongs to $\mathcal{N}^{\mathcal{N}}$), then the optimal subtrees are computed using an AND node (line 16). In the other case (i.e. if currProblem belongs to $\mathcal{N}^{\mathcal{E}}$), then we have already an optimal subtree (line 18). From all the values tested, the best sub-tree is kept (line 21) and returned (line 27).

5.2.3 Subtree equality.

Two subproblems are equivalent whenever the set of decisions on the paths towards these nodes (the itemsets corresponding to the sets of decisions) are identical. Figure 4b shows how some subtrees can be the same in two different solutions due to paths that represent the same itemset. This is taken care of by using a caching system similar to the one used in the DL8 dynamic programming approach [16]. Two subtrees are equivalent if they share the same assigned prefix. The prefix of node i is composed of the values assigned to the decisions of the ancestors. These values are separated in two distinct sets: The take set $\{d[j] \mid j \in \operatorname{ancestors}(i) \land \operatorname{left}(j) \in \operatorname{ancestors}(i) \cup \{i\}\}, \text{ and the } drop \text{ set } \{d[j] \mid j \in \{d[j] \mid j \in I\}\}$ ancestors $(i) \land \operatorname{right}(j) \in \operatorname{ancestors}(i) \cup \{i\}\}$. Two subtrees with the same take and drop sets are thus equivalent. A hash is computed from these sets and serves as key to store and retrieve the optimal subtree from storage (hashMap). In addition to the decision in the root of the subtree, its cost is also stored, easing the computation. The search for an already computed solution happens at the beginning of an OR node (line 5). A new solution is stored when a new complete optimal subtree is computed, i.e. at the end of the OR node (line 26).

5.2.4 Minimization.

In order to decrease the number of explored search nodes, a pruning by minimization is added to the search. At each of the search nodes, the upper bound of the allowed cost is propagated from node to node. During an OR node, this upper bound is decreased each time a better solution is found (line 21) and the best cost found so far is set as upper bound of the error of the subtree (line 15). During an AND node, the propagated upper bound is first propagated to the computation of the first child. If the result of this first child is above this propagated upper bound, then there is no need to compute the right child since any solution would be above the propagated upper bound (line 30). This is triggered if the best solution was already cached and has a higher cost than the bound or if there is no solution with a cost smaller than the upper bound. An invalid subtree is then returned. If the first child is lower than the upper bound, the second child can be computed and the propagated upper bound for its computation is the difference between the propagated upper bound of the tree and the cost of the already computed tree (line 32). The search starts with an unbounded upper bound (∞). This is the default value if, prior to the search, no information is known about the optimal cost.

5.2.5 Implementation details

Oscar [18], the solver used in our experiment does not implement the AND/OR search tree framework. A simple AND/OR search can be easily implemented using a standard trail based solver [13]. The two main operations of a trailing system are the saveState() and the restoreState() methods. The first one is responsible for saving the current state of the solver and the second one to restore it. In a typical OR tree, a save is done before trying a new assignment and start a new OR node. The state is restored when the node is fully explored. In an AND/OR tree, the logic is the same. Algorithm 3 depicts, in the ORnode() method, where the save and restore are being done. Just before trying a new assignment, at line 12, a save of the state is performed. Then the assignment is tested and the node fully explored. The exploration of the node is embedded in an exception catching mechanism. In case of inconsistencies (i.e. a proof of no solutions) during the exploration of the node, an exception is thrown leading to the stop in the exploration. After the exploration, a restoration of the state is required (line 25). For further implementation details, the source code is available online².

6 Results

We compared our algorithm to two exact methods developed in earlier studies: BinOCT [26] and DL8 [16], both of which solve exactly the same optimization problem as our method. Notice that the optimal solution trees found by these algorithms are in most cases equal, therefore leading to the same model. Only in rare cases, two different trees are equally good. In any case, this can't be used as a criterion to efficiently differentiate the prediction efficiently between the exact

 $^{^2 \ {\}tt https://bitbucket.org/helene_verhaeghe/classificationtree}$

methods since they are both able to output each an optimal tree. Both studies have already evaluated the quality of the resulting trees experimentally. It was shown in [3] that the more optimal is a tree on the training set, the more accurate it is on a test set. These results were confirmed in [26,16]. Therefore we decided to focus our experiments on the run time performance of our algorithm, and not on the validation of the quality of the trees.

6.1 First benchmark

Dataset	n	n^+	n^{-}	m
anneal	812	625	187	93
audiology	216	57	159	148
australian-credit	653	357	296	125
breast-wisconsin	683	444	239	120
diabetes	768	500	268	112
german-credit	1000	700	300	112
heart-cleveland	296	160	136	95
hepatitis	137	111	26	68
hypothyroid	3247	2970	277	88
ionosphere	351	225	126	445
kr-vs-kp	3196	1669	1527	73
letter	20000	813	19187	224
lymph	148	81	67	68
mushroom	8124	4208	3916	119
pendigits	7494	780	6714	216
primary-tumor	336	82	254	31
segment	2310	330	1980	235
soybean	630	92	538	50
splice-1	3190	1655	1535	287
tic-tac-toe	958	626	332	27
vehicle	846	218	628	252
vote	435	267	168	48
yeast	1484	463	1021	89
zoo-1	101	41	60	36

Table 1: Description of the instances

The benchmark³ is composed of instances from the CP4IM⁴ and UCI ⁵ websites. Their description is given at Table 1. BinOCT is a MIP-based approach running on CPLEX. It does not allow to give a specific value for $N_{\rm min}$. If a timeout is reached, the method outputs its best solution so far. We used the implementation available online with as arguments the depth, the timeout (10 min) and a polishing time (2.5 min). The polishing time is used to configure the CPLEX solver. At timeout minus the polishing time, CPLEX changes its search strategy. Polishing [22] is time consuming, but it allows improving a solution when the search stagnates. DL8 is a dynamic programming approach. It computes a subset of the frequent

 $^{^{3}}$ Available in the repository

⁴ https://dtai.cs.kuleuven.be/CP4IM/datasets/

⁵ https://archive.ics.uci.edu/ml/index.php

Learning Optimal Decision Trees using Constraint Programming

Dataset	-q	1		N _{min}	= 1			
	Depth	DL8		Bin(CP		
	õ	obj	-		t	obj t		
anneal	2	137*	1	137*	206	137*	< 1	
anneal	3	112*	37	112	TO	112*	2	
anneal	4	∞	TO	121	TO	91*	142	
anneal	5	∞	TO	120	TO	84	TO	
audiology	2	10*	< 1	10*	60	10*	< 1	
audiology	3	5^*	62	7	TO	5*	5	
audiology	4	∞	TO	1	TO	1	TO	
audiology	5	∞	TO	4	TO	0*	3	
australian-credit	2	87*	2	87*	206	87*	< 1	
australian-credit	3	73*	124	86	TO	73*	9	
australian-credit	4	∞	TO	85	TO	57	TO	
breast-wisconsin	$2 \parallel$	22^{*}	2	22^{*}	44	22*	< 1	
breast-wisconsin	3	15^{*}	103	16	TO	15*	6	
breast-wisconsin	4	∞	TO	15	TO	7*	493	
diabetes	$2 \parallel$	177^{*}	1	180	TO	177*	< 1	
diabetes	3	162^{*}	93	171	TO	162*	8	
diabetes	4	∞	TO	169	TO	137	TO	
german-credit	2	267^{*}	2	267	TO	267*	< 1	
german-credit	3	236^{*}	129	249	TO	236*	8	
german-credit	4	∞	TO	244	ТО	204	TO	
heart-cleveland	2	60*	< 1	60*	312	60*	< 1	
heart-cleveland	3	41*	17	43	ТО	41*	4	
heart-cleveland	4	25^{*}	515	39	TO	25*	265	
heart-cleveland	5	∞	TO	34	ТО	9	TO	
hepatitis	2	16*	< 1	16*	8	16*	< 1	
hepatitis	3	10*	4	12	TO	10*	1	
hepatitis	4	3*	54	10	TO	3*	49	
hepatitis	5	∞	TO	7	TO	0*	8	
hypothyroid	$2 \parallel$	70*	4	70*	178	70*	< 1	
hypothyroid	3	61*	122	62	TO	61*	4	
hypothyroid	4	∞	TO	62	TO	53*	183	
ionosphere	$2 \parallel$	32*	50	32	TO	32*	1	
ionosphere	3	∞	TO	29	TO	22*	328	
ionosphere	4	∞	TO	26	TO	13	TO	
kr-vs-kp	2	418*	2	418	ТО	418*	< 1	
kr-vs-kp	3	198*	74	301	ТО	198*	2	
kr-vs-kp	4	∞	ТО	877	ТО	144*	107	
kr-vs-kp	5	∞	ТО	675	ТО	81	TO	
letter	2	∞	ТО	813	ТО	599*	1	
letter	3	∞	TO	813	ТО	369*	108	
letter		∞	TO	∞	ТО	294	TO	

Table 2: Results (part 1) Time out (TO) = 10 min, best value (objective (*obj*, in number of wrongly classified transactions) or time (*t*, in seconds)) for a given $N_{\min} = 1$ in bold, optimal *obj* proven indicated with *

itemsets and then builds the optimal tree from it. This approach does not output any intermediate non-optimal tree. We used the implementation provided by the authors with as arguments the depth and the minimum support (value of N_{\min}).

The Table 2 and Table 3 shows the results for the three methods (DL8, BinOCT and ours) with $N_{\rm min} = 1$ using a timeout of 10 mins. The second part of Table 4 and Table 5 shows the results for two methods (DL8 and ours) and some variations of our approach (without the caching, labelled CP-c, and without the pruning

Hélène Verhaeghe et al.

Dataset	th			N_{\min}	$_{1} = 1$			
	Depth	DL8		Bin0	DCT	C	Р	
		obj	t	obj	t	obj t		
lymph	$2 \mid$	22*	< 1	22*	17	22*	< 1	
lymph	3	12*	2	13	то	12*	1	
lymph	4	3*	43	8	то	3*	42	
lymph	5	∞	ТО	8	ТО	0*	1	
mushroom	2	252^{*}	27	520	ТО	252^{*}	< 1	
mushroom	3	∞	TO	396	TO	8*	4	
mushroom	4	∞	TO	160	TO	0*	< 1	
pendigits	2	∞	TO	153	TO	153^{*}	1	
pendigits	3	∞	TO	496	TO	47*	50	
pendigits	4	∞	TO	780	TO	14	TO	
primary-tumor	2	58*	< 1	58*	5	58*	< 1	
primary-tumor	3	46*	< 1	49	TO	46*	< 1	
primary-tumor	4	34*	2	39	TO	34*	4	
primary-tumor	5	26*	14	37	TO	26*	71	
segment	2	9*	49	9	TO	9*	< 1	
segment	3	∞	TO	6	TO	0*	2	
segment	4	$ \infty$	ТО	21	TO	0*	1	
soybean	2	55*	< 1	55*	19	55*	< 1	
soybean	3	29*	2	42	TO	29*	1	
soybean	4	$ 14^*$	33	16	TO	14*	14	
soybean	5	8*	315	24	TO	8*	497	
splice-1	2	508*	143	522	TO	508*	< 1	
splice-1	3	∞	ТО	574	TO	224*	125	
splice-1	4	∞	TO	1087	TO	141	TO	
tic-tac-toe	2	282*	< 1	282*	10	282*	< 1	
tic-tac-toe	3	216*	< 1	231	ТО	216*	< 1	
tic-tac-toe	4	137*	3	169	ТО	137*	3	
tic-tac-toe	5	63*	16	128	ТО	63*	64	
vehicle	2	75*	23	75	ТО	75*	< 1	
vehicle	3	∞	ТО	60	ТО	26*	45	
vehicle	4	∞	ТО	84	ТО	13	ТО	
vote	2	17*	< 1	17*	8	17*	< 1	
vote	3	12*	2	13	ТО	12*	1	
vote	4	5*	23	11	ТО	5*	16	
vote	5	1*	248	5	ТО	1*	394	
yeast	2	437*	2	437	ТО	437^{*}	< 1	
yeast	3	403*	74	430	TO	403*	6	
yeast	4	∞	ТО	412	ТО	366*	287	
zoo-1	$2 \mid$	0*	< 1	0*	< 1	0*	< 1	

Table 3: Results (part 2) Time out = 10 min, best value (objective (*obj*, in number of wrongly classified transactions) or time (*t*, in seconds)) for a given $N_{\min} = 1$ in bold, optimal *obj* proven indicated with *

using bounds, labelled CP-m) with $N_{\rm min} = 5$ using a timeout of 10 mins. This comparison does not include BinOCT since its implementation cannot take into account $N_{\rm min}$. A value of 5 is chosen, as this yields results that are more statistically significant. Table 6 summarizes our results. For each of the algorithms, the number of instances where the optimality is proven, the solution found is the best among the tested algorithms, the algorithm was the fastest and timeout is reached are gathered.

Learning Optimal Decision Trees using Constraint Programming

Dataset	th				N_{\min}	$_{1} = 5$			
	Depth	D	L8	C	P	CF	р-с	CF	-m
	<u> </u>	obj	t	obj	t	obj	t	obj	t
anneal	2	137*	< 1	137*	< 1	137^{*}	< 1	137^{*}	< 1
anneal	3	112*	31	112*	3	112^{*}	3	112^{*}	4
anneal	4	94*	591	94*	172	94*	257	94*	296
anneal	5	∞	TO	92	TO	92	TO	92	TO
audiology	2	11*	< 1	11*	< 1	11*	< 1	11*	< 1
audiology	3	7*	2	7*	1	7*	1	7^*	2
audiology	4	4*	43	4*	56	4*	55	4*	74
audiology	5	1*	512	1*	534	1*	475	1	TO
australian-credit	2	87*	2	87*	< 1	87^*	< 1	87^*	< 1
australian-credit	3	74*	90	74*	11	74^{*}	12	74^*	14
australian-credit	4	∞	TO	60	TO	66	TO	66	TO
breast-wisconsin	2	22*	3	22*	< 1	22^{*}	< 1	22^{*}	< 1
breast-wisconsin	3	15*	80	15*	8	15^{*}	8	15^*	12
breast-wisconsin	4	∞	TO	9	TO	9	TO	9	TO
diabetes	2	177*	1	177^{*}	< 1	177^*	< 1	177^*	< 1
diabetes	3	162*	90	162^{*}	10	162^{*}	11	162^{*}	13
diabetes	4	∞	TO	138	TO	138	TO	138	TO
german-credit	2	267^{*}	2	267^{*}	< 1	267^{*}	< 1	267^{*}	< 1
german-credit	3	236*	122	236*	11	236^{*}	13	236^{*}	14
german-credit	4	∞	TO	205	TO	205	ТО	205	TO
heart-cleveland	2	60*	< 1	60*	< 1	60*	< 1	60*	< 1
heart-cleveland	3	41*	15	41*	5	41*	8	41^{*}	7
heart-cleveland	4	27*	404	27*	333	27^{*}	528	27^{*}	595
heart-cleveland	5	∞	TO	17	TO	17	ТО	18	TO
hepatitis	2	16*	< 1	16*	< 1	16^{*}	< 1	16^*	< 1
hepatitis	3	11*	2	11*	1	11*	2	11*	2
hepatitis	4	8*	36	8*	62	8*	86	8*	99
hepatitis	5	5*	299	6	TO	6	ТО	8	TO
hypothyroid	2	70*	3	70*	< 1	70^{*}	< 1	70^{*}	< 1
hypothyroid	3	62*	95	62*	4	62*	4	62^*	8
hypothyroid	4	∞	TO	54*	236	54^{*}	323	54^*	570
ionosphere	2	32*	48	32*	1	32^*	1	32^*	1
ionosphere	3	∞	ТО	22*	389	22^{*}	443	22	ТО
ionosphere	4	∞	ТО	16	ТО	16	ТО	16	TO
kr-vs-kp	2	418*	2	418*	< 1	418^{*}	< 1	418^{*}	< 1
kr-vs-kp	3	198*	63	198*	4	198^{*}	4	198^{*}	7
kr-vs-kp	4	∞	ТО	144*	214	144^{*}	256	144^{*}	483
kr-vs-kp	5	∞	TO	98	ТО	98	ТО	132	ТО
letter	2	∞	TO	599*	5	599*	5	599^{*}	5
letter	3	∞	TO	369	ТО	369	ТО	531	ТО
letter	4	∞	TO	296	ТО	296	то	301	ТО

Table 4: Results (part 1) Time out (TO) = 10 min, best value (objective (*obj*, in number of wrongly classified transactions) or time (*t*, in seconds)) for a given $N_{\min} = 5$ in bold, optimal *obj* proven indicated with *

Our method outperforms the two others on most of the instances. It could find and prove optimality on roughly 83% of the instances within the time limit. The best solution found was reached by our method in almost every cases. However, DL8 performs better on small instances such as *hepatitis*, *lymph* or *primary-tumor*. The large difference between BinOCT and our method can be explained by the benefits of the AND/OR search that is not used by BinOCT. The gap with DL8 can be partially explained by the cost pruning. It can possibly also be explained by the itemset mining algorithms used: DL8 lacks the optimizations found in the CoverSize constraint [23].

Hélène Verhaeghe et al.

Dataset	Depth	D.	r o			n = 5	-			
	Jel		L8	CP		CP-c		CP-m		
		obj	t	obj	t	obj	t	obj	t	
lymph	2	22*	< 1	22*	< 1	22*	< 1	22*	< 1	
lymph	3	13*	1	13*	1	13*	2	13*	2	
lymph	4	7*	15	7*	34	7*	40	7*	59	
lymph	5	4^*	166	4*	595	4	TO	4	TO	
mushroom	2	252^{*}	24	252^{*}	< 1	252^{*}	< 1	252^{*}	< 1	
mushroom	3	∞	TO	8*	15	8*	15	8*	44	
mushroom	4	∞	TO	0*	< 1	0*	< 1	0	TO	
pendigits	2	∞	TO	153^{*}	2	153^{*}	2	153^{*}	2	
pendigits	3	∞	TO	47*	256	47*	268	47*	415	
pendigits	4	∞	TO	15	TO	19	TO	19	TO	
primary-tumor	2	58*	< 1	58*	< 1	58^{*}	< 1	58 *	< 1	
primary-tumor	3	46^{*}	< 1	46*	< 1	46*	< 1	46^{*}	< 1	
primary-tumor	4	40*	1	40*	4	40*	6	40*	5	
primary-tumor	5	34^*	8	34^{*}	65	34^*	162	34^*	104	
segment	2	9*	41	9*	1	9*	< 1	9*	1	
segment	3	∞	TO	2*	69	2*	71	2*	136	
segment	4	∞	TO	0*	186	0*	181	0	TO	
soybean	2	55^{*}	< 1	55*	< 1	55^{*}	< 1	55^{*}	< 1	
soybean	3	29*	2	29*	1	29*	1	29*	1	
soybean	4	15^{*}	27	15*	21	15*	26	15^{*}	35	
soybean	5	13*	239	13	TO	13	TO	13	TO	
splice-1	$2 \parallel$	508^{*}	89	508*	1	508^{*}	1	508^{*}	1	
splice-1	3	∞	TO	225^{*}	156	225^*	188	225^{*}	249	
splice-1	4	∞	TO	142	TO	142	TO	142	TO	
tic-tac-toe	2	282^{*}	< 1	282*	< 1	282*	< 1	282^{*}	< 1	
tic-tac-toe	3	216^{*}	< 1	216*	< 1	216*	< 1	216^{*}	< 1	
tic-tac-toe	4	137^{*}	3	137*	7	137*	9	137^{*}	5	
tic-tac-toe	5	63*	16	63*	83	63*	282	63*	167	
vehicle	2	75*	20	75*	< 1	75*	< 1	75^{*}	1	
vehicle	3	∞	TO	28*	83	28^{*}	85	28^{*}	143	
vehicle	4	∞	TO	17	TO	17	TO	17	TO	
vote	2	18*	< 1	18*	< 1	18*	< 1	18*	< 1	
vote	3	13^{*}	1	13*	1	13*	1	13^{*}	1	
vote	4	6*	13	6*	17	6*	20	6*	41	
vote	5	3*	118	3*	234	3*	300	4	TO	
yeast	2	437^{*}	2	437*	< 1	437^{*}	< 1	437^{*}	< 1	
yeast	3	403*	70	403*	7	403*	9	403*	7	
yeast	4	∞	ТО	367*	421	367	TO	367^{*}	541	
zoo-1	$2 \parallel$	0*	< 1	0*	< 1	0*	< 1	0*	< 1	

Table 5: Results (part 2) Time out = 10 min, best value (objective (*obj*, in number of wrongly classified transactions) or time (*t*, in seconds)) for a given $N_{\min} = 5$ in bold, optimal *obj* proven indicated with *

		$N_{\min} = 1$			N_{\min}	$_{1} = 5$	
	DL8	BinOCT	CP	DL8	CP	CP-c	CP-m
Proven optimality	49(61%)	13(16%)	68 (85%)	54(67%)	65 (81%)	63(79%)	59(74%)
Best solution found	49(61%)	21(26%)	80 (100%)	54(67%)	79 (99%)	77(96%)	72(90%)
Fastest	17(21%)	1(1%)	63 (79%)	26(32%)	52 (65%)	36(45%)	27(34%)
Time out	31(39%)	67(84%)	12 (15%)	25(31%)	15(19%)	17(21%)	21(26%)

Table 6: Summary of the results

Finally, the effects of the cache and the pruning using the best known partial solutions can be observed. CP-c gives the results of our method when the cache system is not used and CP-m gives the results when the pruning using the best partial solution is not used. The cache becomes really useful at depth 4 (or more) and some instances greatly benefit from it (e.g. the *tic-tac-toe* benchmark with a depth of 5 improves its timing by 70% when adding the cache). The effect of the pruning is significant in some cases. On some benchmarks such as *mushroom*, *hypothyroid*, *ionosphere* or *vehicle*, the pruning improves greatly the solution (ex. on *hypothyroid* depth 4, the time is divided by 2.4). This improvement indicates that when searching for the best subtree, the best one is found early, prunning a fair amount of the search space concerning the subtree.

6.2 Second benchmark

Dataset	$\mid n$	n^+	n^{-}	m
dexter	300	150	150	25736
dorothea	800	78	722	100000
dota2	92650	48782	43868	226

Table 7: Description of the instances (after binarization)

Dataset	Depth			r = 1		
	۵Ц	obj	t	obj	t	
dexter	2	$ \infty$	TO	135	ТО	
dexter	3	∞	TO	129	TO	
dexter	4	∞	TO	124	TO	
dexter	5	∞	TO	120	TO	
dorothea	$2 \mid$	∞	TO	39	TO	
dorothea	3	∞	TO	78	TO	
dota2	2	∞	TO	42610*	33	
dota2	3	∞	TO	42107	ТО	

Table 8: Results (part 3) Time out = 20 min, best value (objective (*obj*, in number of wrongly classified transactions) or time (*t*, in seconds)) for a given $N_{\min} = 1$ in bold, optimal *obj* proven indicated with *

To evaluate the scaling of our method, we tested it on some bigger instances from the UCI website. The description of these instances is available in Tab. 7. The results with $N_{\rm min} = 1$ are available in Tab. 8 and with $N_{\rm min} = 5$ Tab. 8. A timeout of 20 minutes was used for these instances. These datasets required binarization first⁶.

⁶ Binarized versions available in the repository

Dataset	ч:	$N_{\min} = 5$							
	Depth	D	L8	CP		CP-c		CP-m	
		obj	t	obj	t	obj	t	obj	t
dexter	2	136^{*}	13	136*	12	136*	12	136*	15
dexter	3	130^{*}	99	130*	264	130*	260	130*	198
dexter	4	125^{*}	100	125^{*}	849	125*	829	125^{*}	602
dexter	5	120^{*}	1066	120	TO	120	TO	120	TO
dorothea	$2 \parallel$	∞	TO	39	TO	39	TO	39	TO
dorothea	3	∞	TO	78	TO	78	TO	78	TO
dota2	2	∞	TO	42610^{*}	97	42610*	100	42610*	124
dota2	3	∞	ТО	42107	TO	42107	TO	42107	ТО

Table 9: Results (part 3) Time out = 20 min, best value (objective (*obj*, in number of wrongly classified transactions) or time (*t*, in seconds)) for a given $N_{\min} = 5$ in bold, optimal *obj* proven indicated with *

As shown by the *dota2* instance, in the line of the *letter* instance of the first benchmark, increasing the number of transactions affects less our algorithm than DL8. This is due to the use of the bitsets inside the COVERSIZE constraint. The *dexter* instance allows us to see that good performance can be achieved with a big number of features. Unfortunately, with too many features, as shown on the *dorothea* instance, even a depth-2 tree is not obtainaible within time out.

7 Conclusion

We presented a new approach for efficiently creating an optimal decision tree of limited depth. On most of the benchmarks, it gives the best solution within the allocated time and is the fastest to prove optimality.

We believe our approach can be extended in a number of different ways. It is straightforward to extend it to the multiclass setting, by adding counters and COVERSIZESR constraints for each of the additional classes. We assumed the input data was binary; if the data is not binary, it can be binarized beforehand [6]. Of particular interest can also be addition of further constraints and the use of other cost functions that can be expressed as a sum of costs at the leaves.

Remark

This paper is an extended and improved version of the paper initially accepted to CP2019 in the journal fast track. The initial work was also presented in a 2-page summary abstract [24] at BNAIC2019, a national conference, and as a 4-page summary abstract [25], in the sister conference track at IJCAI20.

References

1. Aghaei, S., Azizi, M.J., Vayanos, P.: Learning optimal and fair decision trees for non-discriminative decision-making (2019)

- Babaki, B., Guns, T., De Raedt, L.: Stochastic constraint programming with and-or branch-and-bound. In: Proceedings of the Twenty-Sixth International Joint Conference on Artificial Intelligence, IJCAI 2017, Melbourne, Australia, August 19-25, 2017, pp. 539–545 (2017)
- Bertsimas, D., Dunn, J.: Optimal classification trees. Machine Learning 106(7), 1039–1082 (2017)
- Bessiere, C., Hebrard, E., O'Sullivan, B.: Minimising decision tree size as combinatorial optimisation. In: I.P. Gent (ed.) Principles and Practice of Constraint Programming - CP 2009, 15th International Conference, CP 2009, Lisbon, Portugal, September 20-24, 2009, Proceedings, *Lecture Notes in Computer Science*, vol. 5732, pp. 173–187. Springer (2009). DOI 10.1007/978-3-642-04244-7_16. URL https://doi.org/10.1007/ 978-3-642-04244-7_16
- Bonfietti, A., Lombardi, M., Milano, M.: Embedding decision trees and random forests in constraint programming. In: L. Michel (ed.) Integration of AI and OR Techniques in Constraint Programming - 12th International Conference, CPAIOR 2015, Barcelona, Spain, May 18-22, 2015, Proceedings, Lecture Notes in Computer Science, vol. 9075, pp. 74–90. Springer (2015). DOI 10.1007/978-3-319-18008-3_6. URL https://doi.org/10. 1007/978-3-319-18008-3_6
- 6. Breiman, L.: Classification and regression trees. Routledge (1984)
- 7. Cover, T.M., Thomas, J.A.: Elements of information theory. John Wiley & Sons (2012)
- Dechter, R., Mateescu, R.: The impact of AND/OR search spaces on constraint satisfaction and counting. In: Principles and Practice of Constraint Programming - CP 2004, 10th International Conference, CP 2004, Toronto, Canada, September 27 - October 1, 2004, Proceedings, pp. 731–736 (2004)
- Dechter, R., Mateescu, R.: And/or search spaces for graphical models. Artificial intelligence 171(2-3), 73–106 (2007)
- Demeulenaere, J., Hartert, R., Lecoutre, C., Perez, G., Perron, L., Régin, J.C., Schaus, P.: Compact-table: efficiently filtering table constraints with reversible sparse bit-sets. In: International Conference on Principles and Practice of Constraint Programming, pp. 207– 223. Springer (2016)
- Hancock, T., Jiang, T., Li, M., Tromp, J.: Lower bounds on learning decision lists and trees. Information and Computation 126(2), 114–122 (1996)
- Hyafil, L., Rivest, R.L.: Constructing optimal binary decision trees is np-complete. Inf. Process. Lett. 5(1), 15–17 (1976). DOI 10.1016/0020-0190(76)90095-8. URL https:// doi.org/10.1016/0020-0190(76)90095-8
- Laurent Michel, Pierre Schaus, Pascal Van Hentenryck: MiniCP: A lightweight solver for constraint programming (2018). Available from https://minicp.bitbucket.io
- 14. Marinescu, R., Dechter, R.: And/or tree search for constraint optimization. In: Proc. of the 6th International Workshop on Preferences and Soft Constraints. Citeseer (2004)
- Narodytska, N., Ignatiev, A., Pereira, F., Marques-Silva, J.: Learning optimal decision trees with SAT. In: J. Lang (ed.) Proceedings of the Twenty-Seventh International Joint Conference on Artificial Intelligence, IJCAI 2018, July 13-19, 2018, Stockholm, Sweden, pp. 1362–1368. ijcai.org (2018). DOI 10.24963/ijcai.2018/189. URL https://doi.org/10. 24963/ijcai.2018/189
- Nijssen, S., Fromont, E.: Mining optimal decision trees from itemset lattices. In: Proceedings of the 13th ACM SIGKDD international conference on Knowledge discovery and data mining, pp. 530–539. ACM (2007)
- Nijssen, S., Fromont, É.: Optimal constraint-based decision tree induction from itemset lattices. Data Min. Knowl. Discov. 21(1), 9–51 (2010)
- 18. OscaR Team: OscaR: Scala in OR (2012). Available from https://bitbucket.org/oscarlib/oscar
- Quinlan, J.R.: Induction of decision trees. Mach. Learn. 1(1), 81–106 (1986). DOI 10.1023/A:1022643204877. URL https://doi.org/10.1023/A:1022643204877
- 20. Quinlan, J.R.: C4.5: Programs for Machine Learning. Morgan Kaufmann (1993)
- 21. Rossi, F., Van Beek, P., Walsh, T.: Handbook of constraint programming. Elsevier (2006)
- Rothberg, E.: An evolutionary algorithm for polishing mixed integer programming solutions. INFORMS Journal on Computing 19(4), 534–541 (2007)
- Schaus, P., Aoga, J.O., Guns, T.: Coversize: a global constraint for frequency-based itemset mining. In: International Conference on Principles and Practice of Constraint Programming, pp. 529–546. Springer (2017)

- 24. Verhaeghe, H., Nijssen, S., Pesant, G., Quimper, C., Schaus, P.: Learning optimal decision trees using constraint programming. In: K. Beuls, B. Bogaerts, G. Bontempi, P. Geurts, N. Harley, B. Lebichot, T. Lenaerts, G. Louppe, P.V. Eecke (eds.) Proceedings of the 31st Benelux Conference on Artificial Intelligence (BNAIC 2019) and the 28th Belgian Dutch Conference on Machine Learning (Benelearn 2019), Brussels, Belgium, November 6-8, 2019, CEUR Workshop Proceedings, vol. 2491. CEUR-WS.org (2019). URL http://ceur-ws.org/Vol-2491/abstract109.pdf
- Verhaeghe, H., Nijssen, S., Pesant, G., Quimper, C., Schaus, P.: Learning optimal decision trees using constraint programming (extended abstract). In: Proceedings of the Twenty-Ninth International Joint Conference on Artificial Intelligence, IJCAI 2020, Tokyo, Japan, 2020 (2020)
- 26. Verwer, S., Zhang, Y.: Learning optimal classification trees using a binary linear program formulation. In: The Thirty-Third AAAI Conference on Artificial Intelligence, AAAI 2019, The Thirty-First Innovative Applications of Artificial Intelligence Conference, IAAI 2019, The Ninth AAAI Symposium on Educational Advances in Artificial Intelligence, EAAI 2019, Honolulu, Hawaii, USA, January 27 February 1, 2019, pp. 1625–1632. AAAI Press (2019). DOI 10.1609/aaai.v33i01.33011624. URL https://doi.org/10.1609/aaai.v33i01.33011624